

# Legal disclosure Financial Results



This document was prepared by Ecopetrol S.A. (the "Company" or "Ecopetrol") with the purpose of providing the market and interested parties certain financial and other information of the Company.

This document may include strategy discussions and forward-looking statements regarding the probable development of Ecopetrol's business. Said projections and statements include references to estimates or expectations of the Company regarding its future and operational results. Potential investors and the market in general should be aware that the information provided herein does not constitute any guarantee of its performance, risks or uncertainties that may occur or materialize. Actual results may fluctuate and differ from those provided herein due to several factors outside of the control of the Company.

Such forward-looking statements speak only as at the date in which they are made and neither Ecopetrol nor its advisors, officers, employees, directors or agents, make any representation nor shall assume any responsibility in the event actual performance of the Company differs from what is provided herein. Moreover, Ecopetrol, its advisors, officers, employees, directors or agents shall not have any obligation whatsoever to update, correct, amend or adjust this presentation based on new information or events occurring after its disclosure. Additional factors that may affect the future results of Ecopetrol are set forth in the section entitled "Risk Factors" in the Company's Report on Form 20-F for the year ended December 31, 2022, and in the Company's other filings with Securities and Exchange Commission (the "SEC"), which are available at www.sec.gov.

This presentation is for discussion purposes only and is incomplete without reference to, and should be viewed solely in conjunction with, the oral briefing provided by Ecopetrol. Neither this presentation nor any of its contents may be used for any other purpose without the prior written consent of Ecopetrol.

The information contained in this earnings report relating to operational information, financial information and/or statistical data pertaining to companies or institutions that might be considered peer group companies to Ecopetrol has been obtained from public sources available to the general public and is being used solely for informative and statistical purposes. We have not independently verified any such operational information, financial information and/or statistical data, although we believe such operational information, financial information and/or statistical data has been obtained from reliable sources. Ecopetrol S.A. is not liable and does not assume any responsibility for the accuracy, veracity or authenticity of any such operational information, financial information and/or statistical data.





Ricardo Roa

**Chief Executive** Officer

**Alberto Consuegra** 

**Chief Operating** Officer

**David Riaño** 

**VP of Low Emission** Solutions

Milena López

**Chief Financial** Officer

## Key milestones 2023: enhancing the traditional business





2023

Target 2023

758 mboed

**737** mboed

720 - 725 mboed

Highest production of the last 8 years

50%

**Exploratory** 

success rate



Production mboed

Outstanding results at Permian, Caño Sur and Rubiales



**1,135** mbd

**1,113** mbd

>1,000 mbd

Record of product transportation

#### Refining

429<sub>mbd</sub>

420<sub>mbd</sub>

420 - 430 mbd

All-time record of consolidated throughput



#### **Glaucus-1**

Discoveries confirming potential in the CaribbeanOffshore

#### **Orca Norte-1**

First deepwater well drilled 100% by Ecopetrol



## **Ecopetrol US Trading**

New trading subsidiary in Houston, Texas

### 53% exports to Asia

Outstanding customer and market diversification efforts by Ecopetrol Trading Asia



#### ~\$10 TCOP

In transmission awards for the coming years

15%

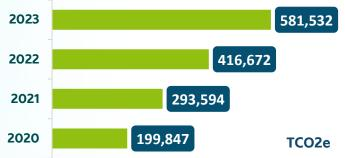
ISA contributed to the Group's EBITDA

## Accelerating the steps towards the energy transition

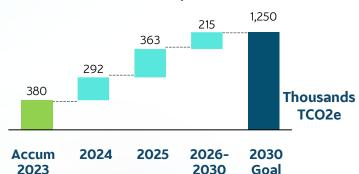


Responsible and sustainable operation





Aiming to achieve zero methane emissions by 2030



By 2023, we will reuse **79%** of the water required to operate our facilities.



2017 2018 2019 2020 2021 2022 2023



Ecopetrol is the only oil company in Latin America certified in the calculation of water footprint.

3.89 PJ

Record energy savings by Ecopetrol Group during 2023



472 MW

Accumulated incorporated into our energy matrix

Under construction, operation and execution.

\$1.94 TCOP

Investment in TESG 2023

Company in talent attraction and retention

Merco 2023

0.26 TRIF\*

Lowest incident rate in history

## Committed with the country

#### ecopetroL GROUP

#### Transfers and social impact





\*9 Projects completed under the worksfor-taxes mechanism, with a total of 46 completed projects

#### In 2023 Ecopetrol achieved:

150,203
students benefited by education projects and programs

**8,670**entrepreneurs, MSMEs and young people benefited by entrepreneurship and business development programs

15,019 inhabitants with access to drinking water

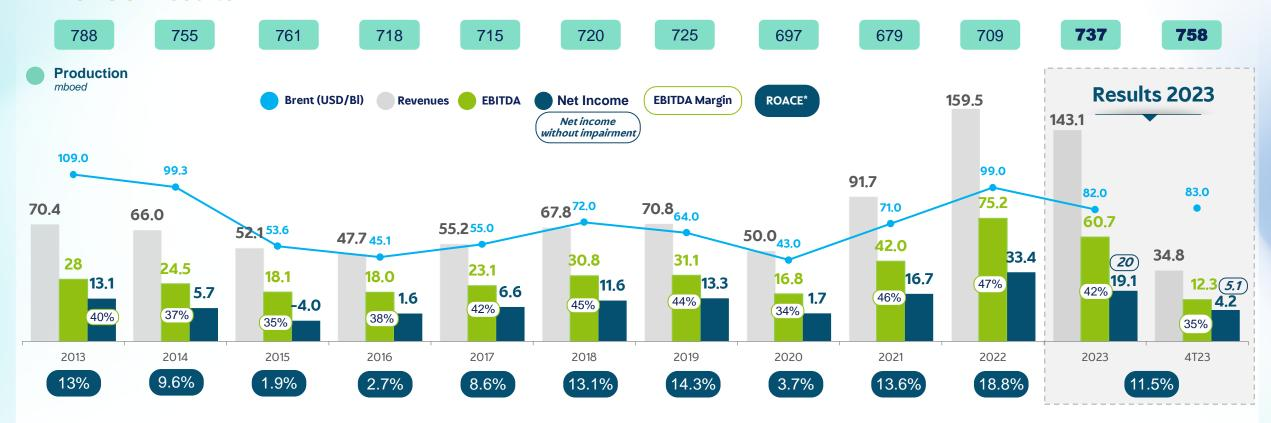
197.93 km

Works in road network, contributing to the dynamism of the regions.

## Second best results in history



#### **Financial Results**



## COP \$58 trillions

Transfers to the Nation highest in history

#### **FEPC**

44% lower accumulation vs. 2022

## COP \$27 trillions

Highest investments in the last 8 years

#### 20% total return

Of the local share and 46% of the ADR in 2023 (price + dividend)

#### Tax aspects for net income:

- o 10% windfall tax
- Tax rate includes royalty deductibility

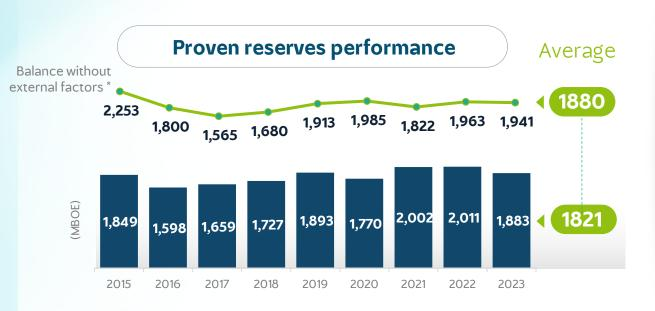


# Hydrocarbons



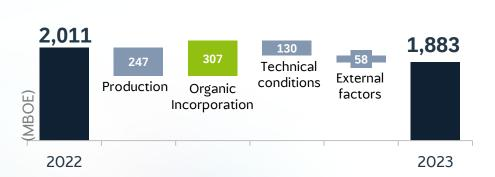


# In 2023, the volumes of proven reserves will remain at the average levels of the last 9 years






119 MBOE of incorporation, 48% RRR



Average life of 7.6 years

**Country Reserves** 



**Reserves Location** 

decade



\* External factors: variation in brent price, in 2023 includes inflation impacts



# Exploration portfolio growth focused on the country's energy security

23 WELLS DRILLED 2023

50% Exploratory success rate\*

SUCCESSFUL WELLS in 2023

incorporated

100 - 150 MBPE\*\*

of discovered resources to be delimited



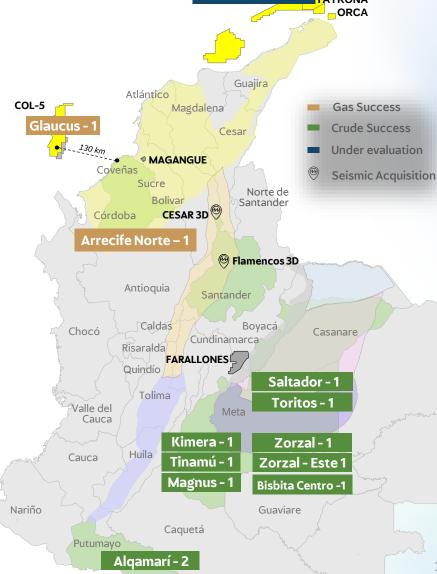
## Orca Norte-1 (Under evaluation)

Tayrona BlockFirst deepwater drilling operated 100% by Ecopetrol



## Glaucus-1 (Gas Success)

Col-5 Block 50% Ecopetrol 50% Shell (Operator) Tested the presence of a gas reservoir.



Orca Norte - 1

MBPE: Millions of barrels of oil equivalent

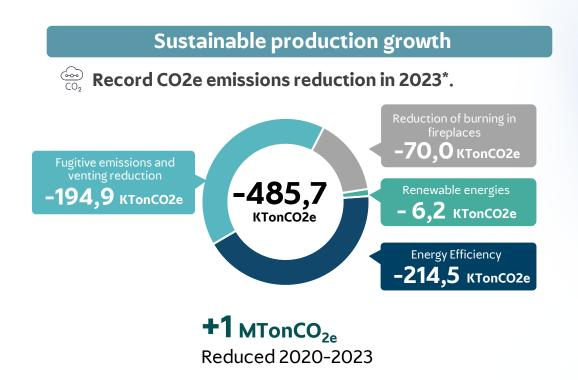
<sup>\*</sup>Does not include delimiting wells (Magnus-1) or wells under evaluation.

<sup>\*\*</sup>The estimated potential corresponds to 6 of the 11 discoveries, the remaining ones are under evaluation of their potential.



## Highest annual production of the last 8 years





#### 2023 Activity

Development Wells Workovers

Incremental production

Increased capex capacity

Recovery contribution to the Group's production

~469

343

~ 70 mboed +18% vs. 2022

**4,221** MUSD\*\*

~41%

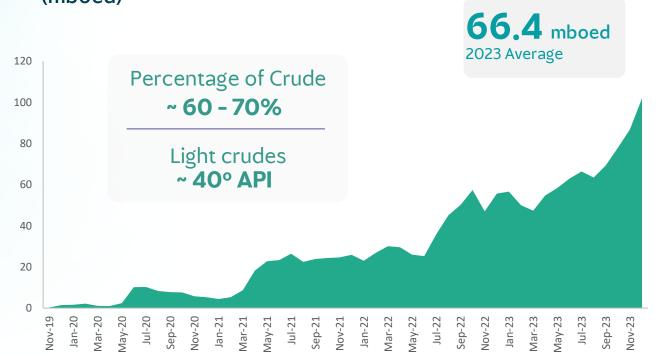
<sup>\*485.7</sup> KTonCO2e were reduced in 2023 and an additional 196.1 KTonCO2e were certified by 2022.

<sup>\*\*</sup>Includes gas investments and energy transition projects from the exploration and production segment.



## Outstanding results in 4 years of operation

Average Monthly Production, Ecopetrol before royalties (mboed)









	2019	2023
Wells	4	120
ECP Production Annual Average (mboed before royalties)	0.9	66.4
Production Accumulated (Mboe before royalties)	0.1	~36
EBITDA (MUSD)	1.4	799
EBITDA MARGIN (%)	69.8	88
OPEX (US / boe)	4.5	5.4

Start of operations in the Delaware area

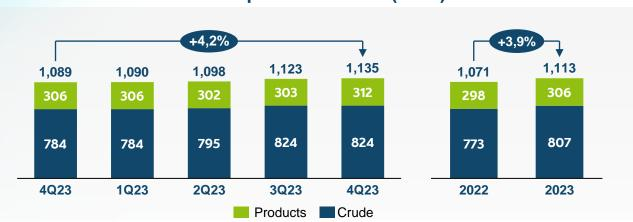
\*Net Ecopetrol before royalties



## Significant growth of transported volumes

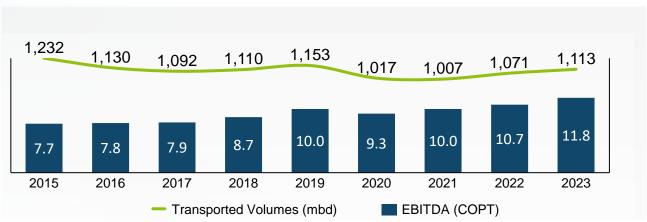






13 reversion cycles in 2023 secured production from Caño Limón Field

#### **Exceptional Financial Results**



#### Records that make us proud



Record of product transportation ~306 mbd



Record offloading at the Pozos Colorados Marine Terminal of **54 MB (+ 4 MB vs 2022)** 



Record dilution of **858 mbd** of Rubiales crude at Monterrey station



Transportation record

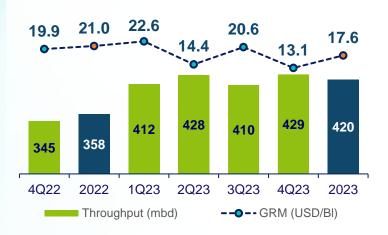
Covenas - Cartagena of **206 mbd** 

19% contribution to Ecopetrol Group's total EBITDA in 2023

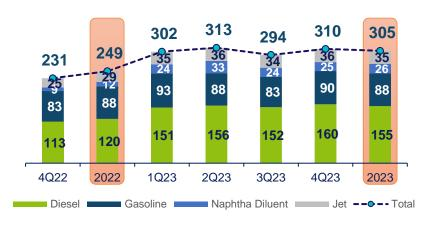
## ecopetrol group

## All-time record of consolidated throughput

## Gross Refining Margin and Integrated Throughput



#### Fuel Production (MBD)



#### Downstream Financial Performance



#### Milestones



2023 operational availability of 95.3%, the highest in the last 5 years.



Historic record in consolidated throughput



Downstream EBITDA, the 2nd historical highest year

#### **TESG**



95% progress in the construction of the mechanical recycling plant and pyrolytic oil test in Barrancabermeja, with circular propylene production in Esenttia.



Ecodiesel received ICONTEC's carbon neutral certification.



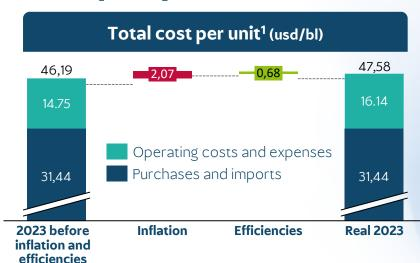
Start up project for the production of SAF\* by co-processing at the Cartagena Refinery..

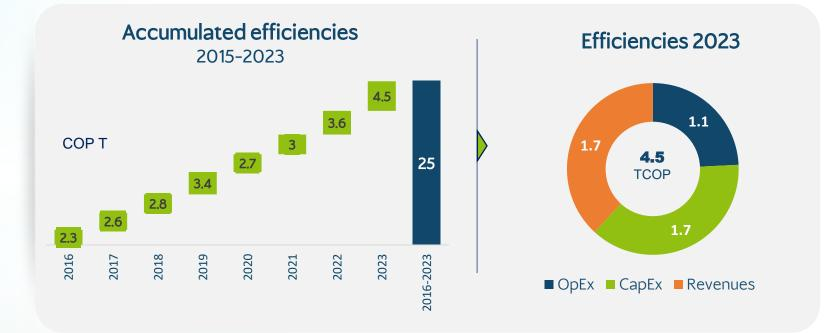
\* SAF: Sustainable Aviation Fuel



## Focus on efficiencies continues to mitigate inflationary impacts







#### Cost increases due to:

- Higher energy costs given higher production levels and higher tariffs associated to external factors
- Inflationary effect on tariffs
- Increased activity





#### **Low Emission Solutions**



# We reinforce our commitment to decarbonization and energy security



10.86 PJ

Energy Efficiency between 2018 and 2023


262 BnCOP saved and ~708 ktonCO2eq reduced



472 MW<sub>1 NCRE\*</sub>

Incorporated into our energy matrix

In construction, operation and execution.



GAS & LPG

22.2%

**GE Production** 

Accumulated 2023

162.1 kbped

Gas and LPG₃ Production

Accumulated 2023

3,461 BnCOP EBITDA Gas and LPG Accumulated 2023

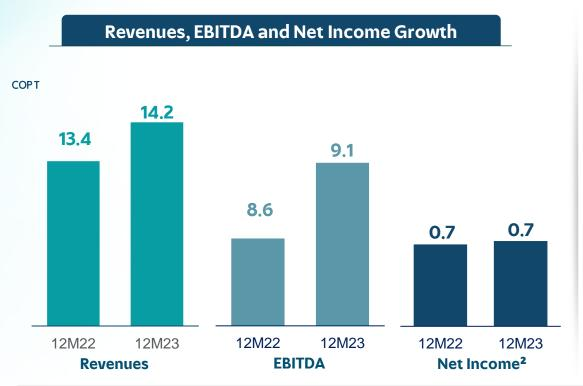


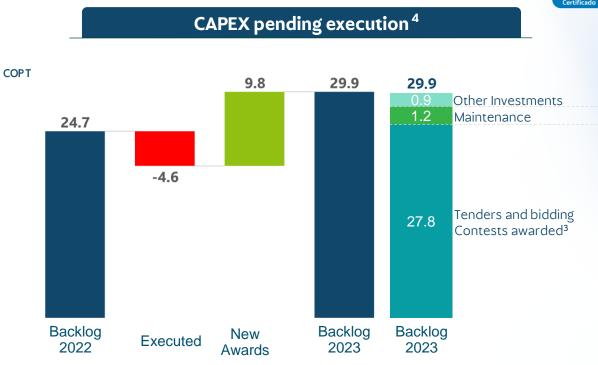




## Robust financial results along with important project awarded representing investments for ~COP 10 T







#### Awards 4Q23



**Perú:** Consortium with GEB for 2 transmisión line projects of ~1,000 km with Capex of ~COP 3,200 billions.

Brazil: 40 reinforcement projects with capex of ~COP 181 billion.



Chile: Orbital South Santiago Concession (25 km highway) with Capex of ~COP 1,900 billions.

Firma Signing of agreement with MOP for Ruta Maipo with Capex of "COP 500 billions.

#### **Indicators**

**14.4% ROAE**<sup>3</sup>

2023

#### Projects that reached COD\* in 4Q23

- Solar Connection Guayepo.
- 100% IE Itaúnas, Mineiro Triangle.
- 3 Substations and Chancay Port.

COD in multiple geographies



## Financial results reflect operational performance





27.2 TCOP

42% EBITDA margin

11.5% ROACE

1.7x
Gross Debt/EBITDA

4.5 TCOP

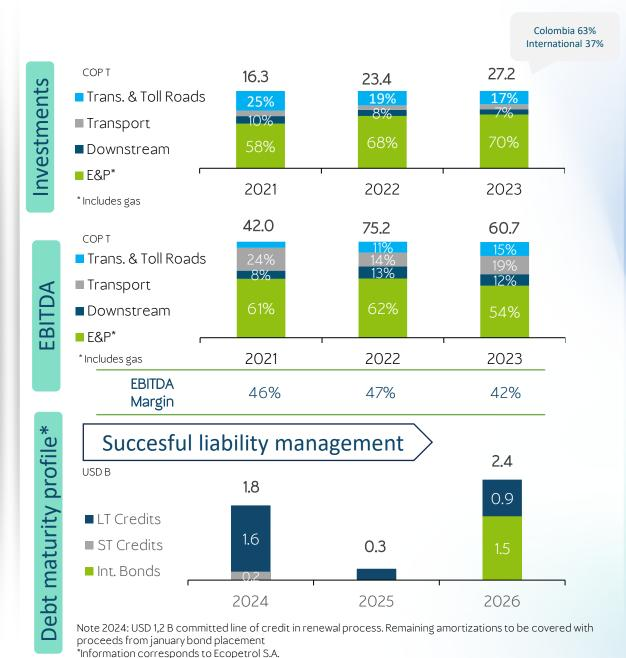
Efficiencies



CapEx COP 27.2 trillions: Highest execution in the last 8 years. In line with the investment plan COP 25.3 – 29.8 COP T

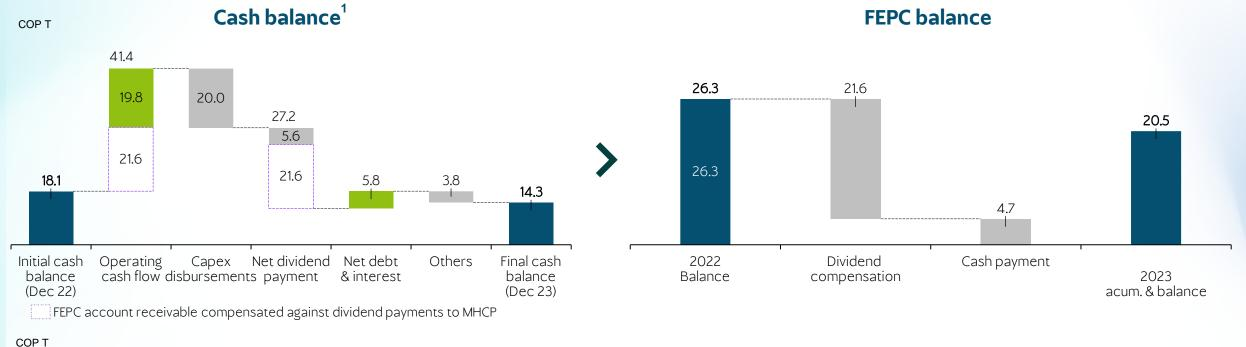


International markets bond issuance due in 2036: USD 1,850M, 3,2x oversubscription. Proceeds partially used to repurchase 2025 bond. 2023 Debt Balance Ecopetrol Group: 27.7 USD B

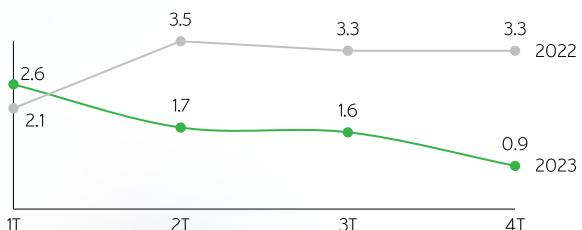


## Robust cash position and active capital structure management









FEPC: lower accumulation ratio in 2023 (44% less than 2022).

- Positive impact in working capital
- Gasoline Price increases locally reduced FEPC's accumulation

**Taxes:** Fiscal incidence under review by Constitutional Court. Estimated impact of tax reform (10% windfall tax) ~1.8 COP T in 2023. Includes deducibility of royalties.

GE Effective Tax Rate: 2023: 36.6%; 2022: 31.4%

## 2024 Financial Plan is aligned with the 2040 Strategy and allows progress with a just transition



#### **Main indicators**

#### **Production**

725-730 mboed @24 Oil 76% - Gas 19% - whites 5% Brent Scenario\$75/bl

#### **Transport**

~1 mbd ~5% Financial Plan @24

#### **Transfers to the Nation**

~COP 38 T @24 **Dividends, ANH and Taxes** 

#### Low emission solutions

Renewable Energy: 900 MW @25 Emission reductions: ~1 MTon CO2e @26

#### Refining

420-430 mbd ~7% Financial Plan @24

#### **Efficiencies**

**Commercial & Operational** ~COP 7T@24-26

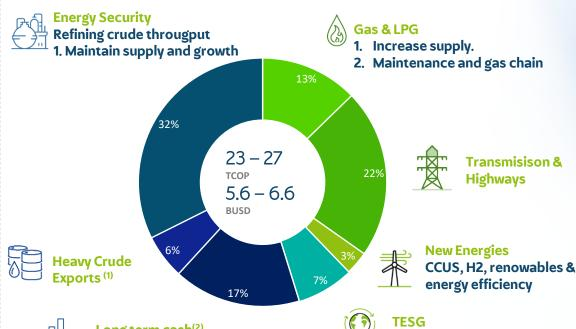
#### Competitive returns

**ROACE: ~9% @24** EBITDA margin ~38% @24

#### Gross debt / EBITDA

<2.5x Long term

45% of investments in 2024 oriented towards just transition, seeking to increase participation in low emission businesses and invesments along the gas chain



Long term cash<sup>(2)</sup>

Investment in hydrocarbons in order to finance para energy transition

- 1. Water management
- **Circular Economy**
- Descarbonization (other)

~ 55% Energy Security and protection of GE's cash position

~ 45% energy transition(3)

#### Closing with success

## **Exceptional Operational Performance**



#### 50%

Exploratory success in 2023, above industry standard



#### 737 mboed

Highest production in the last 8 years; Permian contributed 9%



#### **1,113** mbd

Historical Annual Product Evacuation (305.9mbd)



#### 420 mbd

Historical consolidated throughput



#### ~ \$10 TCOP

In transmission awards for the coming years



#### 15%

ISA contributed to Group's EBITDA



#### ~1.5 millons

tons of CO2e reduced between 2020 and 2023



#### \$58 TCOP

Historic transfers to the Nation



#### 20%

Total return for local action and 46% for ADR



## Financial results

The second highest in history



Q&A